mw=1,4 s=0,8

n=1047 mw=1,8 s=0,9

I strongly disagree



<sup>2.3)</sup> explain the contents well

## SPL028-FB1e13W


## Erfasste Fragebögen = 1065

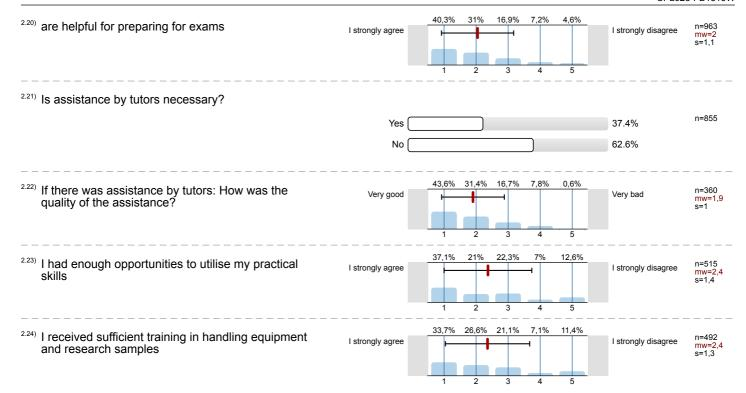
# Auswertungsteil der geschlossenen Fragen

#### Legende Relative Häufigkeiten der Antworten Mittelwert 0% 0% Fragetext n=Anzahl mw=Mittelwert s=Std.-Abw. E.=Enthaltung Linker Pol Rechter Pol Skala Histogramm 1. University wide section 1.1) Gender: n=1032 Female Male 52.6% 35,8% 14,2% 1.2) The contents of the course were very interesting. n=1048 I strongly agree I strongly disagree mw=1,8 s=0,9 32,3% 14,5% 4,9% This particular course was very important in its contribution towards reaching the goals of the n=1048 I strongly agree I strongly disagree academic program. 31.6% 16.9% 5.6% 1.4) The lecturer was motivating. n=1050 I strongly agree I strongly disagree mw=1,9 s=1 5 1.5) Overall, I would rate the course as n=1043 mw=1,9 s=0,9 very good very bad 2. Questions by director of studies programme <sup>2.1)</sup> Type of degree n=990 Bachelor 64.3% Master 32.2% Diploma 0% PhD ( 3.4% 68.4% 22.9% 5,7% 2,3% 0,7% <sup>2.2)</sup> seem well prepared n=1048 I strongly agree I strongly disagree

I strongly agree

49,6%





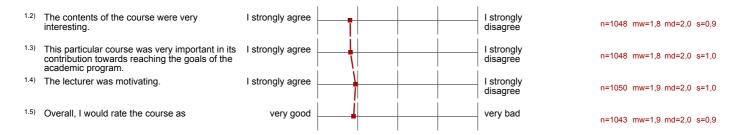
# **Profillinie**

Zusammenstellung:

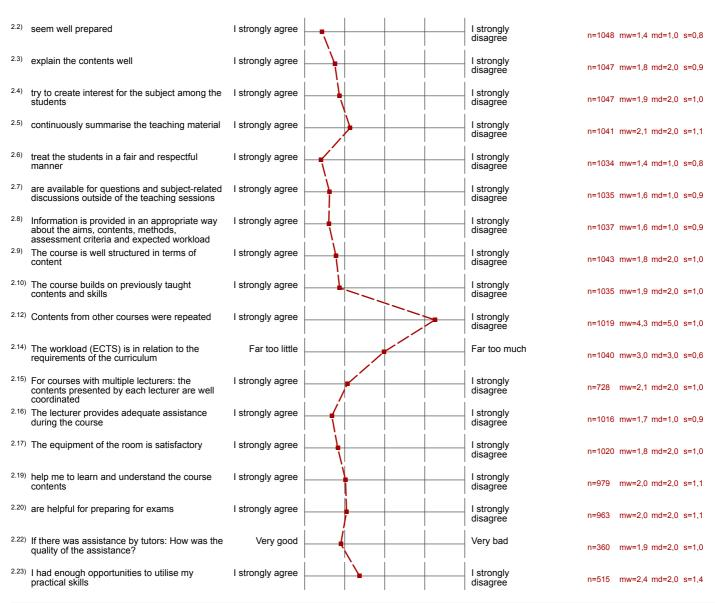
SPL028-FB1e13W

Verwendete Werte in der Profillinie: Mittelwert

## 1. University wide section



# 2. Questions by director of studies programme



<sup>2.24)</sup> I received sufficient training in handling equipment and research samples



n=492 mw=2,4 md=2,0 s=1,3