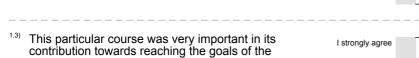
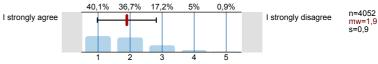


SPL012-FB1-15W

Erfasste Fragebögen = 4173

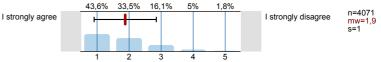
Auswertungsteil der geschlossenen Fragen Legende Relative Häufigkeiten der Antworten Mittelwert 0% 0% Fragetext n=Anzahl mw=Mittelwert s=Std.-Abw. E.=Enthaltung Linker Pol Rechter Pol Skala Histogramm 1.1) Gender: n=4024 Female Male 17.7%



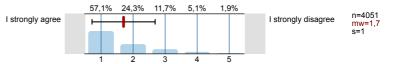


contribution towards reaching the goals of the academic program.

1.2) The contents of the course were very interesting.



^{1.4)} The lecturer was motivating.




1.5) Overall, I would rate the course as

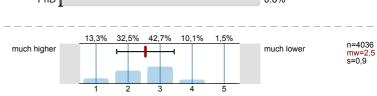


2. Questions from the director of studies


^{2.1)} I am studying



2.2) Compared to other courses my workload for this course was



n=3974



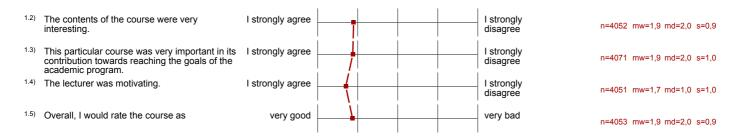
Profillinie

Zusammenstellung:

SPL012-FB1-15W

Verwendete Werte in der Profillinie: Mittelwert

1 . University wide earli



2. Questions from the director of studies

